POLLUTION PROBE Workshop on Ultrafine Particle Emissions from Transportation

Health Effects from Exposure to Ultrafine Particles

Jeff Brook

Sept. 18, 2019



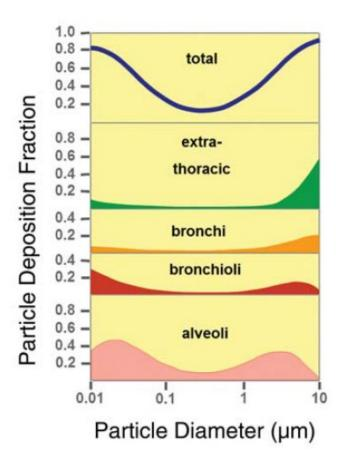
SOCAAR

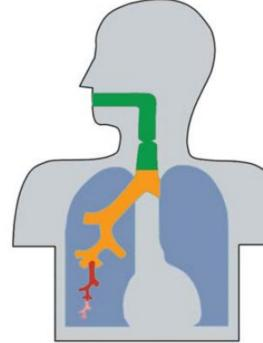
UNIVERSITY OF TORONTO DALLA LANA SCHOOL OF PUBLIC HEALTH



southern ontario centre for atmospheric aerosol research

Physical characteristics lead to alveoli deposition





Particle density: 1 g cm⁻³ Respiratory flow rate: 300 cm³ s⁻¹ Mouth breathing at rest, cycle period: 5 s

Small size

- High alveolar deposition
- Can escape alveolar clearing mechanisms
- Diffusion through physiologic membranes

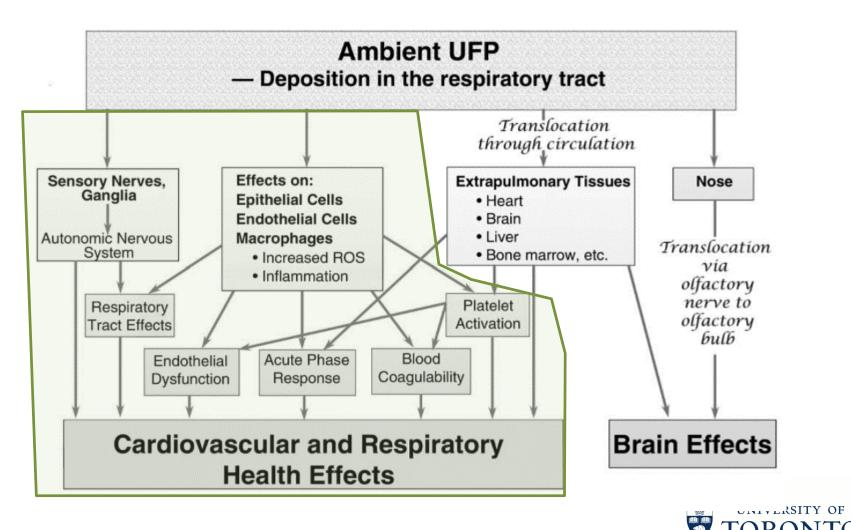
High surface area

- Adsorption of toxins
- Place for oxygen radical generation



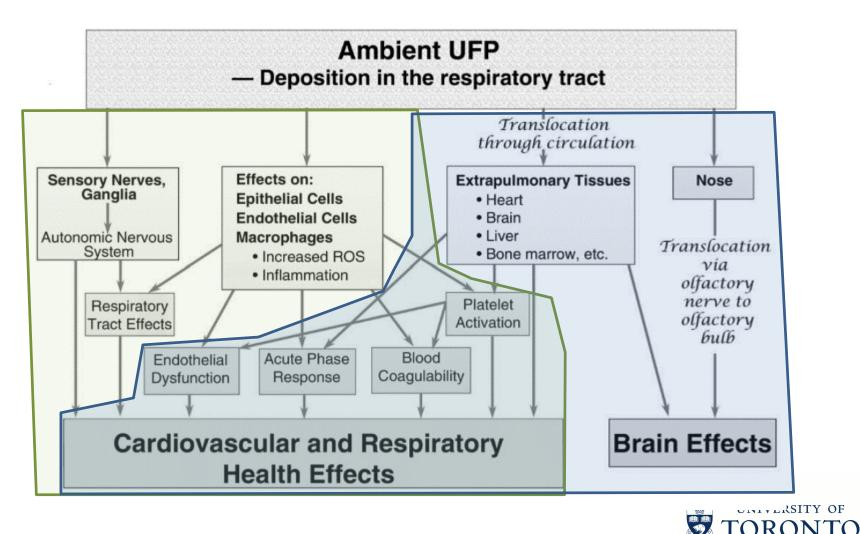
Kreyling et al. 2006

Biological mechanisms



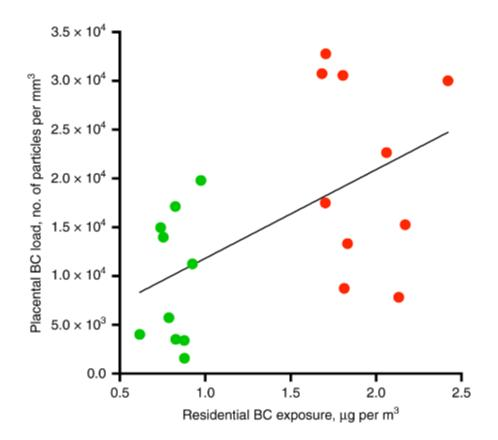
HEI Perspectives 3, 2013

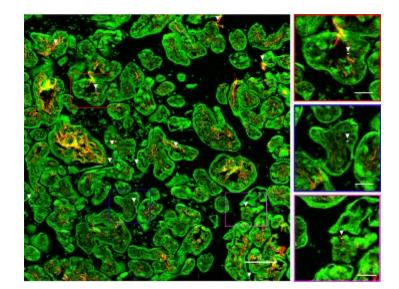
Biological mechanisms



HEI Perspectives 3, 2013

UFP-related black carbon found in human placenta

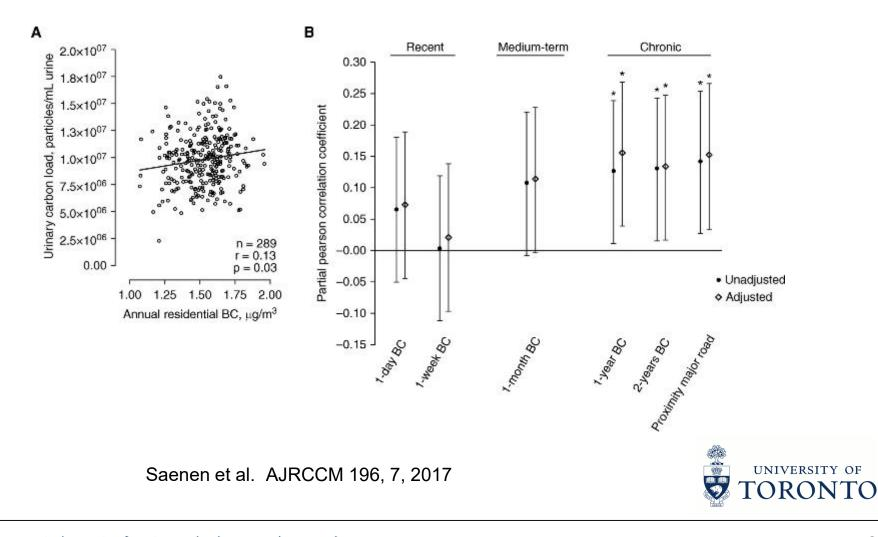






Bové et al. Nature Communications 10, 3866, 2019

UFP-related black carbon in child urine



Health Effects Institute Special Report 2013

- Some studies show evidence for UFP effects
- lung function changes, airway inflammation, enhanced allergic responses, vascular thrombogenic effects, altered endothelial function, altered heart rate and heart rate variability, accelerated atherosclerosis, and increased markers of brain inflammation
- Relatively few studies have directly compared UFPs with other particle size fractions.
- Evidence not sufficiently strong to conclude that short-term exposures to UFPs have effects that are dramatically different from those of larger particles
- Limitations and inconsistencies in the findings from short-term studies on UFP health effects, and there are no long-term animal exposure studies of UFP health effects.
- These factors constrain our ability to draw definitive conclusions about the specific consequences of exposure to UFPs

ORONTO

Health Effects Institute Special Report 2013

- The available observational study designs have not been able to clearly determine whether UFPs have effects independent of those for related pollutants.
- Where studies have measured UFPs, few have assessed whether the effects associated with UFPs are independent of other pollutants.
 - When they have, the effects of UFPs have not been consistently discernible from those of other pollutants with which they often occur or share similar sources (e.g., traffic).
- Of 42 articles published since 1997 that cited any significant health associations with UFPs measured as number concentration, 37 articles also noted significant effects for other particle size fractions or traffic-related pollutants, and 10 articles did not consider any traffic-related gases in the analysis.



Health Effects Institute Special Report 2013

- Several factors the unique physical properties of UFPs, their interactions with tissues and cells, their potential for translocation beyond the lung — have led scientists to expect that UFPs may have specific or enhanced toxicity relative to other particle size fractions and may contribute to effects beyond the respiratory system.
- However, the considerable body of research that has been conducted has not provided a definitive answer to this question.
- Toxicologic studies in animals, controlled human exposure studies, and epidemiologic studies to date have not provided consistent findings on the effects of exposures to ambient levels of UFPs, particularly in human populations.
- The current evidence does not support a conclusion that exposures to UFPs alone can account in substantial ways for the adverse effects that have been associated with other ambient pollutants such as PM_{2.5}.

ORONTO

Health effects of ultrafine particles: a systematic literature review update of epidemiological evidence

- Ohlwein S, Kappeler R, Kutlar Joss M, Künzli N, Hoffmann B
- Int J Public Health. 2019 May;64(4):547-559.

RESULTS:

We identified 85 original studies, conducting short-term (n = 75) and long-term (n = 10) investigations. Panel (n = 32), scripted exposure with predefined settings (n = 16) or time series studies (n = 11) were most frequent. Thirty-four studies adjusted for at least one other pollutant. Most consistent associations were identified for short-term effects on pulmonary/systemic inflammation, heart rate variability and blood pressure.

CONCLUSIONS:

The evidence suggests adverse short-term associations with inflammatory and cardiovascular changes, which may be at least partly independent of other pollutants. For the other studied health outcomes, the evidence on independent health effects of UFP remains inconclusive or insufficient.



Subclinical Effects of UFPs

Outcome	Number of studies			
Respiratory indices	11			
Blood pressure	13			
HRV	16			
Arrhythmia	1			
Vascular function	7			
Pulmonary inflammation	12			
Systemic inflammation	18			
Neurocognitive	2	1	-	
outcomes				UNIVER
		Ohlwein et al. 2019		💱 TORC

Subclinical Effects of UFPs

Outcome	Number of studies	Number of studies with associations in expected direction without co-pollutant adjustment	
Respiratory indices	11	4/11	
Blood pressure	13	9/13	
HRV	16	12/16	
Arrhythmia	1	1/1	
Vascular function	7	4/7	
Pulmonary inflammation	12	12/12	
Systemic inflammation	18	7/18	
Neurocognitive outcomes	2	1	Ohlw e in et al. 2019 UNIVERSITY (
			TORON7

Subclinical Effects of UFPs

Outcome	Number of studies	Number of studies with associations in expected direction without co-pollutant adjustment	Number of studies with associations in expected direction with co- pollutant adjustment
Respiratory indices	11	4/11	3/3
Blood pressure	13	9/13	2/4
HRV	16	12/16	3/5
Arrhythmia	1	1/1	
Vascular function	7	4/7	1/2
Pulmonary inflammation	12	12/12	2/2
Systemic inflammation	18	7/18	2/5
Neurocognitive outcomes	2	1	-
		Ohlwein et al. 2019	27

Few Long - Term Studies

Outcome type/ study	Outcome		
Mortality Ostro et al. 2015	All-cause and cause-spec.		
Morbidity Li et al.	Cardiometabolic		
2017	Low birth weight		
Laurent et al. 2014/2016b	Preterm birth		
Laurent 2016a			
Subclinical	Atherosclerosis		
Aguilera et al. 2016	Allieloscielosis		
Viehmann et al. 2015	Inflammation		
Lane et al. 2015	Inflammation		
Lane et al. 2016	Inflammation		
Sunyer et al. 2016	Cognitive function		



Few Long - Term Studies

Outcome type/ study	Outcome	Association s w/o co- pollutant adjustment	Associations with co- pollutant adjustment	
Mortality Ostro et al. 2015	All-cause and cause-spec.	0	Not conducted	
Morbidity Li et al.	Cardiometabolic	(+)	Not conducted	
2017	Low birth weight	(+)	Not conducted	
Laurent et al. 2014/2016b	Preterm birth	-/+	Not conducted	
Laurent 2016a				
Subclinical Aguilera et al. 2016	Atherosclerosis	+	(+)	
Viehmann et al. 2015	Inflammation	(+)	Not conducted	
Lane et al. 2015	Inflammation Inflammation	(+)	Not conducted	
Lane et al. 2016		(+)	Not conducted	
Sunyer et al. 2016	Cognitive function	+	Not conducted	



Summary

Outcome	Single pollutant effect
Short-term	49/79
Mortality	5/7
Morbidity	3/7
Hospital admission	4/10
Subclinical	37/55
Long-term	8/10
Mortality	1/1
Morbidity	3/4
Hospital admission	-
Subclinical	4/5



Summary

Outcome	Single pollutant effect	Multi- pollutant effect	Consistency of general pattern in multipollutant models
Short-term	49/79	18/32	7/18
Mortality	5/7	4/6	1/4
Morbidity	3/7	-	-
Hospital admission	4/10	0/5	-
Subclinical	37/55	14/21	6/14
Long-term	8/10	0/1	-
Mortality	1/1	-	-
Morbidity	3/4	-	-
Hospital admission	-	-	-
Subclinical	4/5	0/1	-



Challenges

- Lack of exposure data measurements
- Correlations among air pollutants in time and space
- Difficulty in laboratory generation or collection and re-use of real world UFPs for toxicology or clinical studies



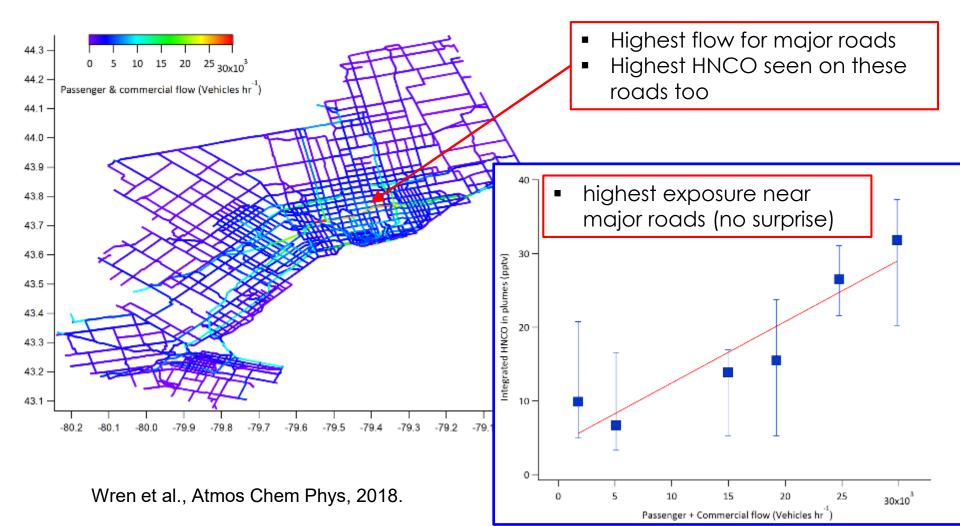
UFPs part of a complex mixture

- These correlations must be taken into account when evaluating exposure to sources such as traffic, or when designing epidemiologic studies and interpreting their results.
- Temporal variability in UFP number concentration can be similar to that of other PM size fractions and gaseous pollutants, making it difficult to differentiate the effects of UFP number concentration in such study designs.
- Reliance on measurements at central-site monitors to represent broad population exposure — a central feature in epidemiologic studies of long-term exposures to PM_{2.5} and other pollutants — is likely to lead to errors in estimates of exposure to UFPs.

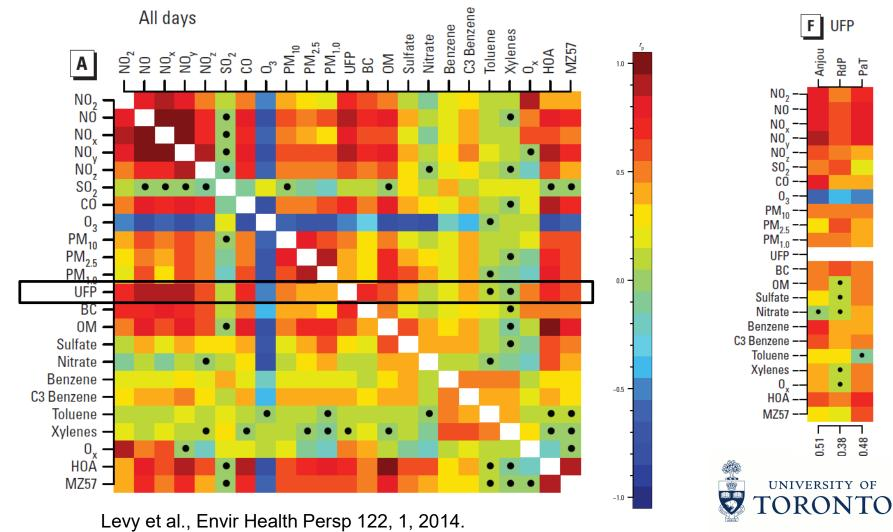


Unmeasured compounds in TRAP

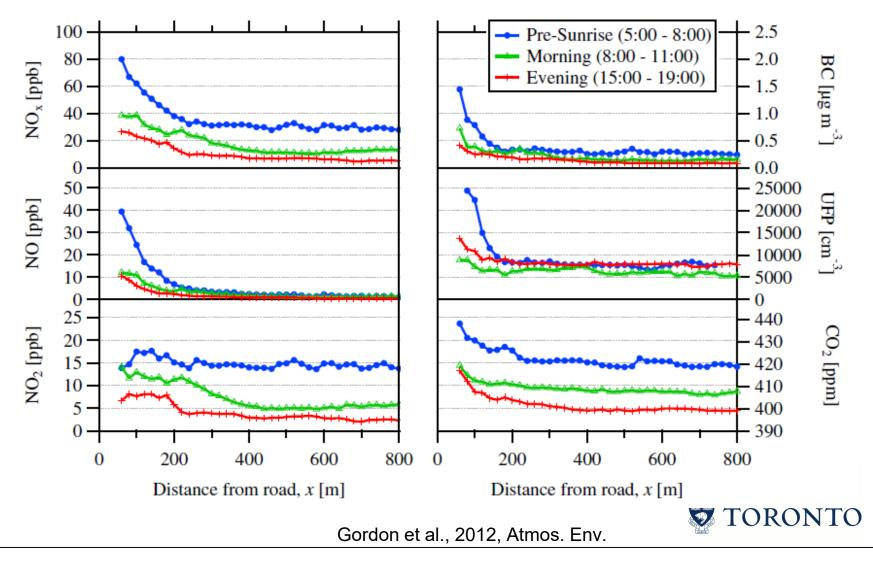
- HNCO and HCN shown to be in primary vehicle emissions in the lab and field
- modelled passenger and commercial vehicle flow for GTA road segments



Correlation in high resolution spatial patterns – Montréal mobile measurements



Near-highway (400) gradients by time of day



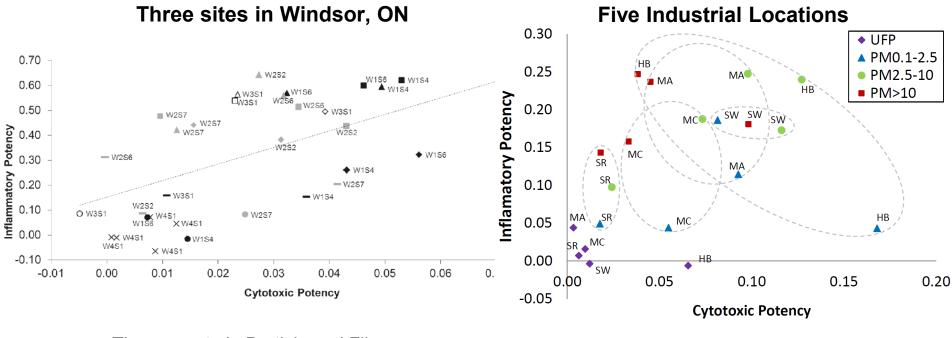
CDN Within - City Epidemiological Studies

- In **Toronto**, we did not observe clear evidence of positive associations between longterm exposure to ambient UFPs and respiratory disease incidence independent of other air pollutants. *Weichenthal et al. J Environ Epi, 2017*
 - In single pollutant models, each interquartile increase in ambient UFPs was associated with incident COPD (HR = 1.06, 95% CI: 1.05, 1.09) but not asthma (HR = 1.00, 95% CI: 1.00, 1.01) or lung cancer (HR = 1.00, 95% CI: 0.97, 1.03).
 - Additional adjustment for NO_2 attenuated the association between UFPs and COPD and the HR was no longer elevated (HR = 1.01, 95% CI: 0.98, 1.03).
 - PM_{2.5} and NO₂ were each associated with increased incidence of all three outcomes but risk estimates for lung cancer were sensitive to indirect adjustment for smoking and body mass index.
- In Montreal, ambient UFP concentrations were associated with an increased risk of prostate cancer (OR=1.10, 95% CI: 1.01, 1.19) in fully adjusted models when exposures were assigned to residences 10-years prior to diagnosis.
 - No adjustments for other pollutants

Weichenthal et al. Environmental Research 156:374-380, 2017



In vitro testing of different PM sizes



Thomson et al., Particle and Fibre Toxicology **12**, 24, 2015

Thomson et al., Particle and Fibre Toxicology **13**, 65, 2016



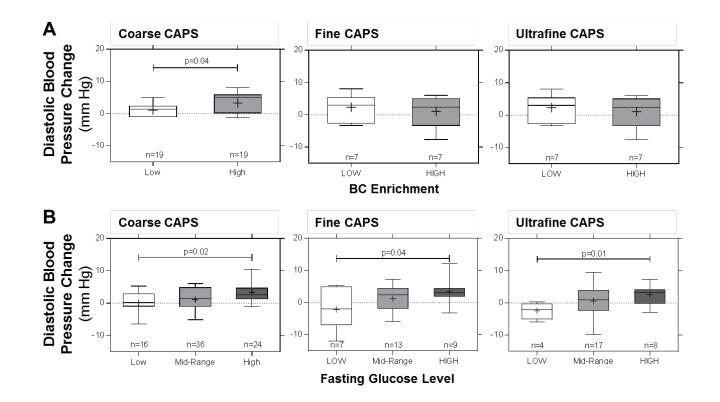
Controlled Human Exposures

	Number of Missing Observations	Mean ± Standard Deviation	Median	25 th percentile	75 th percentile	Minimum/ Maximum
PM Mass						
Coarse	0	214 ± 52.7	207	193	225	66.4/ 514
Fine	0	243 ± 52.1	234	209	260	158/ 405
Ultrafine	0	122 ± 69.6	112	64.9	183	21.9/ 283
PM Number						
Ultrafine	7	215,000 ± 58,800	221,000	185,000	256,000	116,000/ 332,000
BC Mass						
Coarse	4	1.36 ± 0.85	1.22	0.61	1.95	0.18/ 3.54
Fine	3	5.10 ± 3.74	3.71	2.31	8.07	0.78/ 13.7
Ultrafine	6	10.3 ± 8.55	6.77	3.57	16.6	0.08/ 31.1

Godri et al. in preparation



Controlled Human Exposures



Godri et al. in preparation



Conclusions

- Identifying and isolating the specific health effects of UFPs and comparing to other air pollutant risks is a considerable challenge
- Overall, the evidence remains inconsistent
- UFP's ability to migrate to organs beyond the lungs is a significant concern and represents an additional biological mechanism for effects
- Considerable research required to determine what might be a harmful dose and to assess what UFP characteristics are most harmful



Unmeasured compounds in TRAP

- HCN is a highly toxic and leads to death: inhaled concentration of 270 ppm can lead to immediate death (obviously not relevant).
- HCN is on the EPA list of toxic compounds. The reference concentration (RfC) for hydrogen cyanide is 0.003 mg/m3 (~3 ppb).
- The Ontario Ambient Air Quality Criteria (AAQC): 7.2 ppb (24 –hour basis).
- Part of the HCN toxicity pathway can be similar to HNCO:

